


## Silhouette Light Attraction





### **Glazing I Light Attraction**

optical lens Base 5 recommended, but also other Base curves possible
Silhouette plier blue and BLS 58/98/97



BLS 58 STANDARD	BLS 98 "long"	BLS 97 "short"
Standard Glazing	for very thick lenses	for very thin lenses
<u>≝ ≝</u> <u>2,0 - 6,5</u> mm	<u>↑</u> 6 - 9,5 mm	<u>1,3</u> - 3 mm
Π	Π	Π
Ø 1,4 mm	Ø 1,4 mm	Ø 1,4 mm



#### Adjustment | Light Attraction

# for Inclination bend the temple in the required direction in soft movements backwards








#### Temple Shortening | Light Attraction




Pull off temple end



File down sharp edges and burrs



Shorten temple with diagonal cutter



Squeeze metal inlay with round pliers <u>at the very</u> <u>end</u>. Mount temple end.